NO: PT-977

Service Tool: PWC89843 Rev. B

**Description**: Cylinder-Hydraulic

**Effectivity**: PT6A-52, PT6A-60, PT6A-67B, PT6A-68D, PT6B-37A,

PT6B-67A, PT6C-67A, PT6C-67C, PT6C-67D, PT6C-67E, PT6T-9

Subject: Tool Modification

Reason:

**Problem:** Potential EH&S issue with detail No. 3.

Cause: Detail prone to cracking.

**Solution**: Modify in accordance with revision B.

**Instruction**: 1. On detail No. 1, add identification and stamp (Ref. Fig. 1 Sheet 3).

#### WARNING - PROPRIETARY RIGHTS & EXPORT CONTROLS NOTICE

This bulletin contains proprietary information of Pratt & Whitney Canada Corp. ("P&WC"), which P&WC provides in confidence and solely for the purposes of supporting engine certification and providing applicable information regarding the proper use, maintenance, inspection, repair, servicing and parts application of P&WC products and services, as directed therein. Neither this bulletin nor any information in it may be disclosed to others, or used for any other purpose, including, without limitation, to design, create, develop, reproduce, manufacture or derive any design, part, product, material, process, modification, configuration change or repair, or obtain FAA or other government approval to do so. Possession and use of this bulletin is also subject to the restrictions set out in P&WC's Technical Data Agreement (a copy of which may be obtained by contacting P&WC Technical Publications). The contents of this bulletin may be subject to export control laws. Unauthorized export or re-export of the bulletin, or parts thereof, is prohibited. By accepting and possessing this bulletin, you agree to be bound by the foregoing terms.

If a Government agency or department intends to disclose any information, written notice should be given to: VP - Legal Services, Pratt & Whitney Canada Corp., 1000 Marie-Victorin (01BE5), Longueuil, Quebec J4G 1A1.

Issued: Aug 26/2020 PWC89843
Page 1 of 10

NO: PT-977

2. Make new detail No. 3 (Ref. Fig. 1 Sheet 4, 5, 6 and 7).

3. On detail No. 4, add identification (Ref. Fig. 1 Sheet 8).

WARNING: USE EYE PROTECTION WHEN YOU WRITE WITH VIBRATION PEENING PROCEDURE.

4. Use the vibration peening procedure and write change letter "B" after the part number.

Compliance: Required

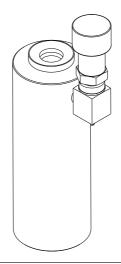
Tool Usage: Overhaul, Heavy Maintenance

**Tool Disposition:** Rework the tool per the accomplishment instructions or send to a Pratt &

Whitney Canada accredited suppliers to be updated to latest revision.

P&WC Proprietary Information. Subject to the restrictions on the first page.

NO: PT-977



#### DO NOT SCALE DRAWING - DIMENSIONS ARE IN INCHES UNLESS OTHERWISE SPECIFIED BLACK OXIDE ALL STEEL DETAILS PER AMS 2485. L.F. (LOOSE FIT). 001 TO . 005 PLAY, ANODIZE ALL ALUMINUM DETAILS WITH FREE MOVEMENT. PER AMS2471 S.F. (SLIDE FIT)LESS THAN . 0005 PLAY, HARD ANODIZE PER AMS2468 WITH FREE MOVEMENT. G.F. (GAUGE FIT) LESS THAN . 0001 PLAY, COAT WITH RUST PREVENTIVE COMPOUND FOR SHIPMENT AND STORAGE ONLY FROM FREE MOVEMENT TO 5 LBS MAX. RESISTANCE MOVEMENT. PERMAMENTLY ENGRAVE ON PART NUMBER AND LATEST CHANGE LETTER PER MIL SPEC 130 L.P.F. (LIGHT PRESS FIT)NO PLAY, WITH .0001 TO .0005 INTERFERANCE, PERMANENTLY ENGRAVE ON PART NUMBER AND PER INCHE OF DIA. DETAIL NUMBER ON ALL LOOSE DETAILS P.F. (PRESS FIT)NO PLAY. PER MIL SPEC 130 PERMANENTLY ENGRAVE ON ASSEMBLY WITH .001 TO .0025 INTERFERANCE. ACTUAL WEIGHT IN POUNDS EXCEEDING 15 LBS PER INCHE OF DIA. WELDED ASSEMBLIES MUST BE STRESS 015 FIR CONCENTRICITY WITHIN RELEIVED PRIOR TO FINAL MACHINING SYMMETRY WITHIN 015 FIR DRAWING INTERPRETATION ASME Y14.5M PERPEND I CULAR I TY 015 THIRD ANGLE PROJECTION DIMENSION TOLERANCES BREAK SHARP EDGES 015 MIN $= \pm .030$ . X CORNER FILLET RADIUS 015 MAX $.XX = \pm .015$ ANGLES ± 2° $.XXX = \pm .005$ MACHINE FINISHED SURFACE ROUGHNESS 125 AA

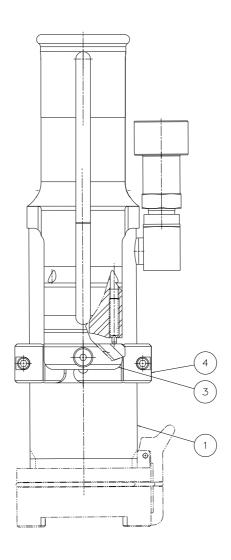
ICN-00198-G000039213-001-01

Figure 1 (Sheet 1 of 8)

P&WC Proprietary Information. Subject to the restrictions on the first page.

Issued: Aug 26/2020 PWC89843 Page 3 of 10

NO: PT-977



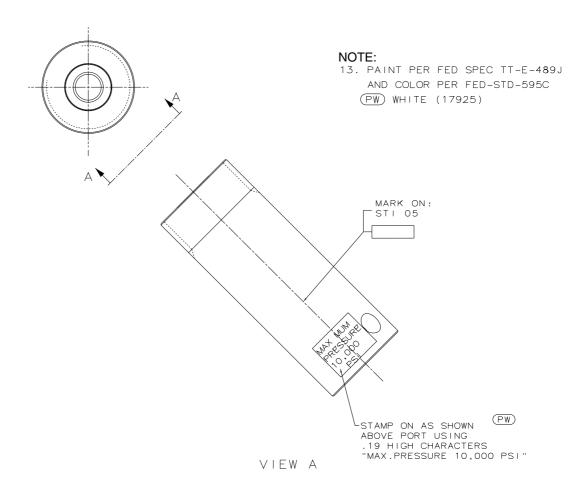
ICN-00198-G000039214-001-01

Figure 1 (Sheet 2 of 8)

 $\label{eq:partial_partial} \mbox{P\&WC Proprietary Information. Subject to the restrictions on the first page.}$ 

**PWC89843** Page 4 of 10

NO: PT-977



1) HYDRAULIC CYLINDER - 1 REQ'D STOCK NO - RCH-123 ALTER AS SHOWN

ICN-00198-G000039216-001-01

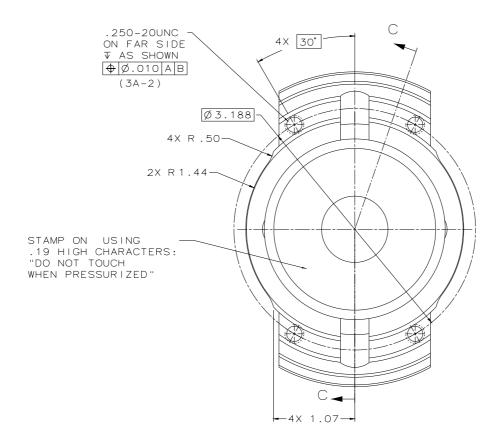
Figure 1 (Sheet 3 of 8)

P&WC Proprietary Information. Subject to the restrictions on the first page.

Issued: Aug 26/2020

PWC89843
Page 5 of 10

NO: PT-977



3 CONTAINMENT - 1 REQ'D AL6061-T6 RED ANODIZE

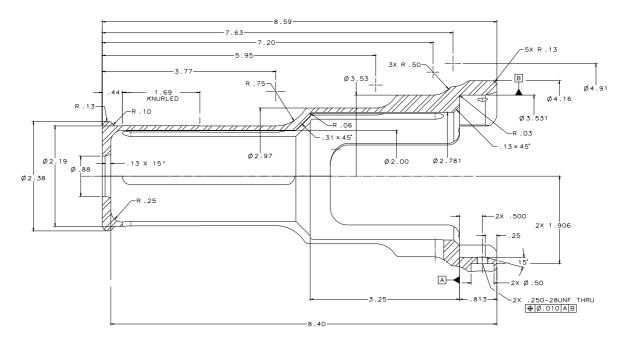
ICN-00198-G000039217-001-01

Figure 1 (Sheet 4 of 8)

P&WC Proprietary Information. Subject to the restrictions on the first page.

PWC89843
Page 6 of 10

NO: PT-977



SECT C-C

(3) CONTAINMENT - 1 REQ'D AL6061-T6 RED ANODIZE

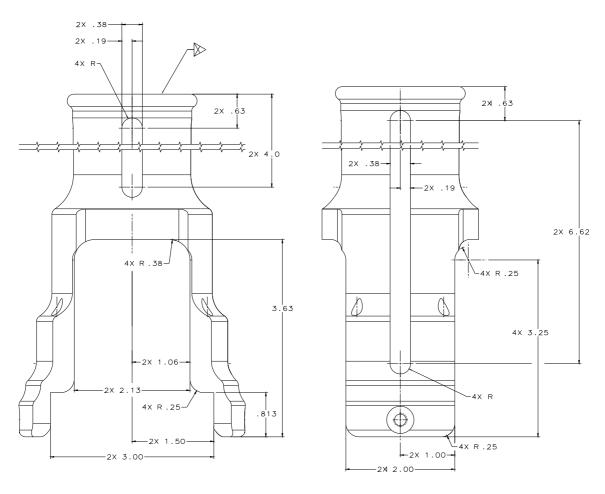
ICN-00198-G000039218-001-01

Figure 1 (Sheet 5 of 8)

P&WC Proprietary Information. Subject to the restrictions on the first page.

Issued: Aug 26/2020 PWC89843 Page 7 of 10

NO: PT-977



3) CONTAINMENT - 1 REQ'D AL6061-T6 RED ANODIZE

ICN-00198-G000039219-001-01

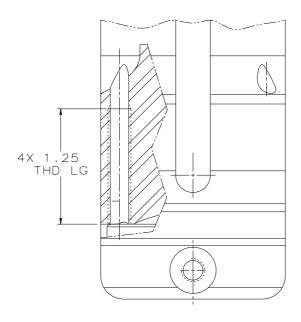
Figure 1 (Sheet 6 of 8)

P&WC Proprietary Information. Subject to the restrictions on the first page.

Issued: Aug 26/2020

PWC89843 Page 8 of 10

NO: PT-977



DUPLICATE VIEW

3 CONTAINMENT - 1 REQ'D AL6061-T6 RED ANODIZE

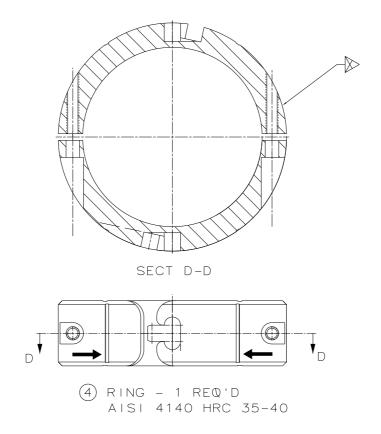
ICN-00198-G000039220-001-01

Figure 1 (Sheet 7 of 8)

P&WC Proprietary Information. Subject to the restrictions on the first page.

**PWC89843** Page 9 of 10

NO: PT-977



4	1	RING	AISI 4140 HRC 35-40	_	_
3	1	CONTAINMENT	AL6061-T6	_	_
1	1	HYDRAULIC CYLINDER	_	RCH-123	26952(ENERPAC)
NO	$\forall \top \mathcal{Q}$	PART	MATERIAL	STOCK NO	CAGE NUMBER

ICN-00198-G000039221-001-01

Figure 1 (Sheet 8 of 8)

P&WC Proprietary Information. Subject to the restrictions on the first page.

Issued: Aug 26/2020

PWC89843 Page 10 of 10